

(see part numbers below)

Large Andiron (Compatible with 864 TRV, 864 HH, 864 ST, 36 CF A/R, 1080 CF)

Arabesque 98500633



Colonial 98500631



Wrought Iron 98500632



Small Andiron (Compatible with 564 SS)

Lodge Ring 96700641





Traditional Urn 96700643





Packing List:

- (2) Andirons
- (2) Mounting Brackets
- (2) 1/4-20 Screws
- 5/32" Hex Wrench
- (4) 1/4" Washers (Lodge Ring Only)

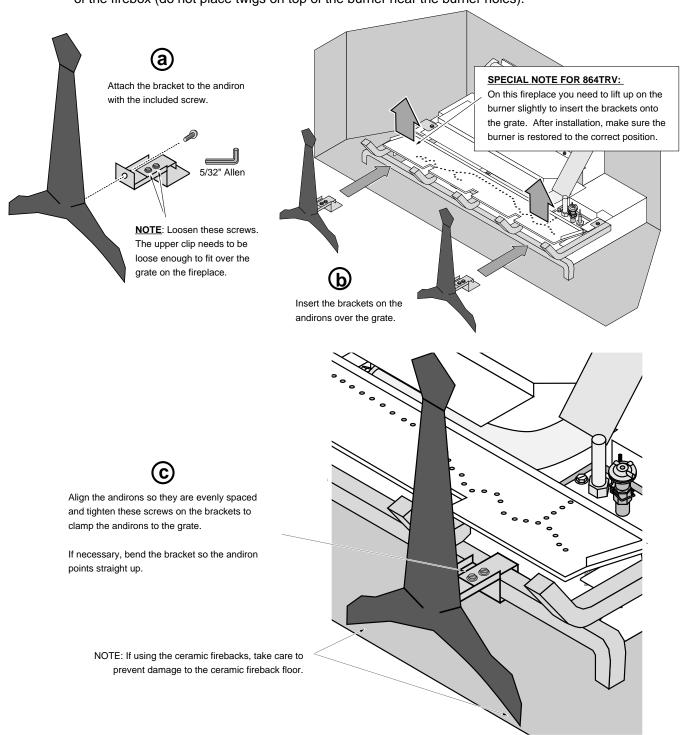


(see part numbers below)

864 TRV, 864 HH, 36 CF A/R, and 564 SS Installation

NOTE: Install the andirons last, after the firebacks (if used) and logs are in place.

NOTE: On the 864 HH the front twigs may need to be re-positioned to the side of the andirons or on the floor of the firebox (do not place twigs on top of the burner near the burner holes).





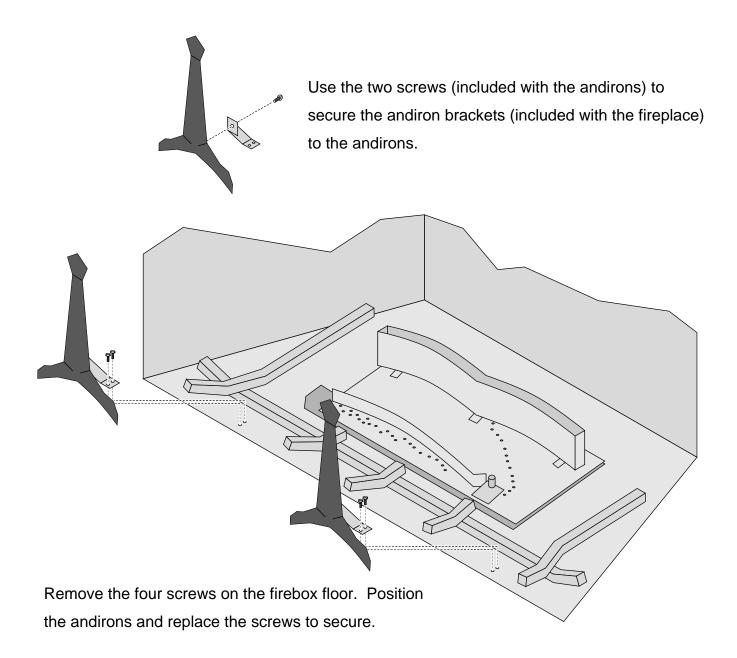
(see part numbers below)

1080 CF Fireplace Installation

Two clips are included with the fireplace for installation of the andirons. The brackets included with this kit may be discarded.



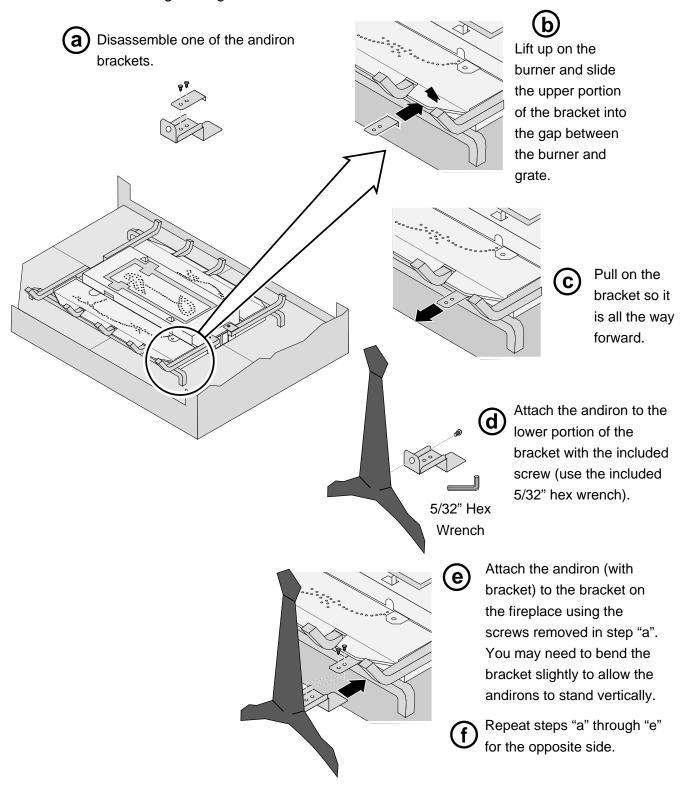
Install the andirons last, after the firebacks (if used), and logs are in place.



(see part numbers below)

864 ST Installation

Install the andirons after installing all other optional equipment (firebacks, accent light, etc) but before installing the logs.

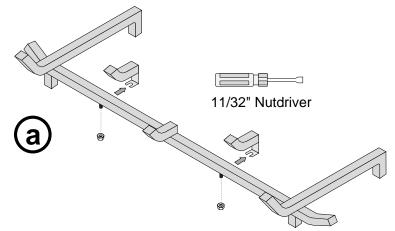




(see part numbers below)

864 HO and 564 HO Installation

Install the andirons after installing all other optional equipment (firebacks, accent light, etc) but before installing the logs. The andiron clips are included with the burner (do not use the clips included with the kit).



Special Instructions for 564 Lodge Ring Andiron

The Lodge Ring andiron kit includes four washers and longer screws. Install the andiron to the clip as shown below.

